



Nathalie Roth nathalie.roth@switch.ch

Bern, November 13, 2018



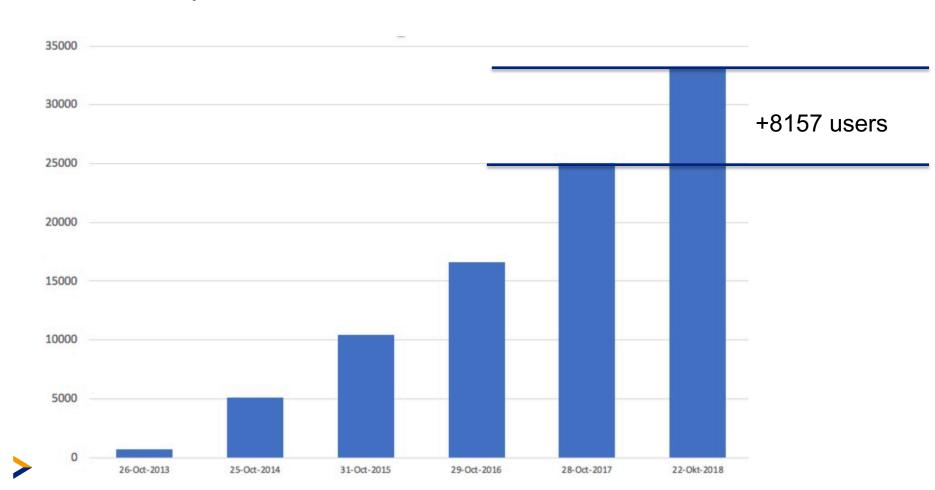
Workshop programme

09h30- 10h00	Coffee	12h15- 13h15	Lunch
10h00- 10h15	Welcome of attendees Patrick Roth, UNIGE & Paul Raper, FHNW	13h15- 14h45	Group work (searching together for solutions or actions towards solutions, according to morning propositions)
10h15- 10h30	SWITCHportfolio Urs Schmid, SWITCH		 Introduction of topics (grouping of propositions) Groups settings (flags on tablets) Group brainstorming (documented on padlet/lino) Presentations prepared in groups (zeetings)
10h30-	Programme of the day and organisation		
11h15	Intro Groups constitution	14h45- 15h00	Coffee
	 Groups discussion Attendees propositions (identifying problems for afternoon discussions) Vote (Tricider) 	15h00- 16h15	Comments and questions Commitments for later actions
11h15- 12h00	Surprise keynote	16h15- 16h30	Final summary and conclusion

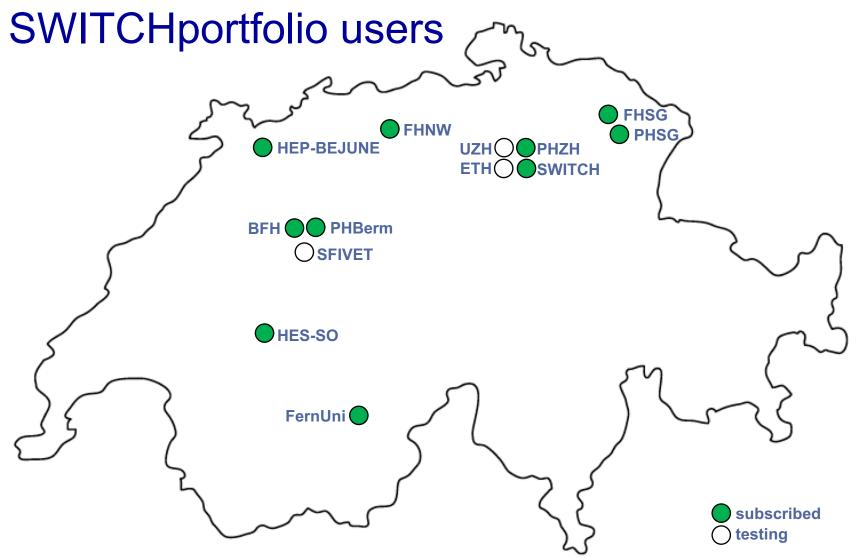


SWITCHportfolio today

- Over 33'000 users
- More than 183'000 pages and 3'300 groups
- 25 MB disk space per average user
- Subscribed by 9 institutions





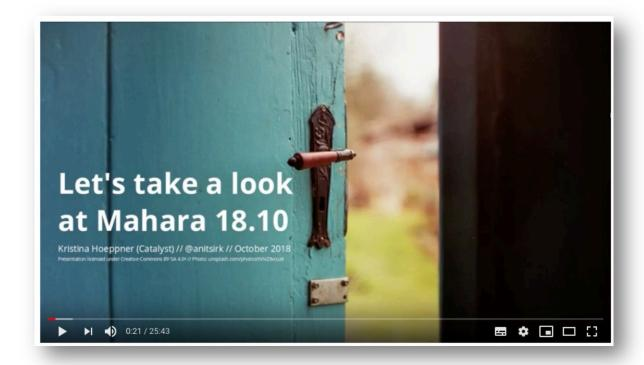


See entire list here: https://www.eduhub.ch/res/e-portfolio-installations/



What happened recently?

- July 2018: SWITCHportfolio release 18.04
- October 2018: Mahara Version 18.10 released
- Watch video of Kristina on <u>user manual web page</u>





What's new in Mahara?

Emahara user manual





Mahara 18.10 user manual

This is the user manual for Mahara 18.10, which we in Mahara 18.10" icon a value in Mahara 18.10" icon a value in Mahara 18.10 or changed from Mahara 18.04.

Check out the new features.

You can reach older versions of the Mahara user manual as well as different formats via the "Links" section in the left sidebar.

License

The Mahara user manual is licensed under your choice of Creative Commons Attribution-ShareAlike 3.0 unported or GNU General Public License version 3 or later.

Contributors

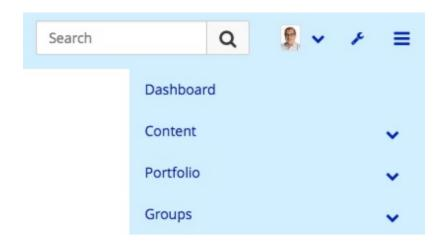
The Mahara user manual is written by Mahara community members. You can see the list of contributors to the user manual on Open Hub for contributions to the English version of the manual and images for the translations. On Launchpad you can check for all translations of the user manual and their contributors.

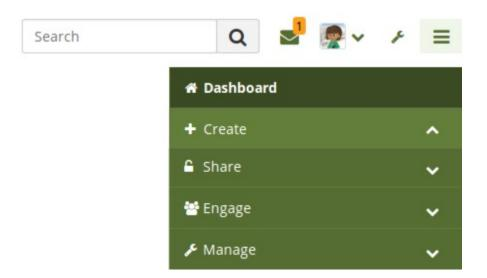
Table of contents

- 1. What's new in Mahara 18.10?
- 2. Introduction
- 3. Dashboard
- 4. Create
- 5. Share



New GUI







What happens next?

- New point releases
- Upgrade to 19.04 end of July 2019
- Test of new version from 1st week of Aug 2019
- Prepare:
 - Adjust your tutorials and documentation
 - Learn and start to use new features



Can I continue to use my SWITCHportfolio after I leave university?



How can I do it?









By export / import Leap2A

- Export e-portfolio to Leap2A-file
- Search for a (free?) e-portfolio hosting site (e.g. https://www.foliospaces.org or http://foliofor.me/)
- Create a free or paid account
- Upload Leap2A file

By SWITCH edu-ID



1

Create a SWITCH edu-ID

PS: all SWITCHdrive users already have an edu-ID!

2

Login with your edu-ID on SWITCH edu-ID institution

... in order to just create a new empty portfolio

3

Request transfer at portfolio-support@switch.ch

Thank you for your attention!